

725-C 735-C 745-C





Better Access to Critical Components

Better Access to Control Valve

Isolated Electrical Compartment for ease of Service and added protection.

Better Access to Swing Motor


Retractable Front Step for Service



Rubber Belting
Protection Added to
Boom and Gullwing
to Reduce Debris in
Engine and Hydraulic
Compartments.

High Temperature Wrap on Exhaust and Heat Shields on Manifolds

Energy Recovering Hydrostatic Swing *Pump



LVS Liquid Fire Suppression Std.

1800 RPM MAX Engine Speed to Increase Fuel Efficiency.

Easy Access to Major Components. (Starter, Alternator, Filters)

Gullwing Rear Door Provides Platform for Service.




Cabin Skylight and Emergency Escape.

Fully Customizable IQAN MD4 HD Touch Screen Control System.

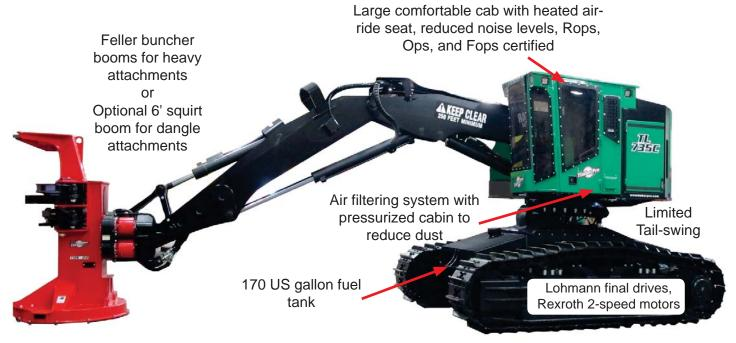
High Output LED Lights

Integrated Cup holder, Cellphone Pocket, and 12v Power Source.

Sliding Side Window For Ventalation.



TL - Leveling

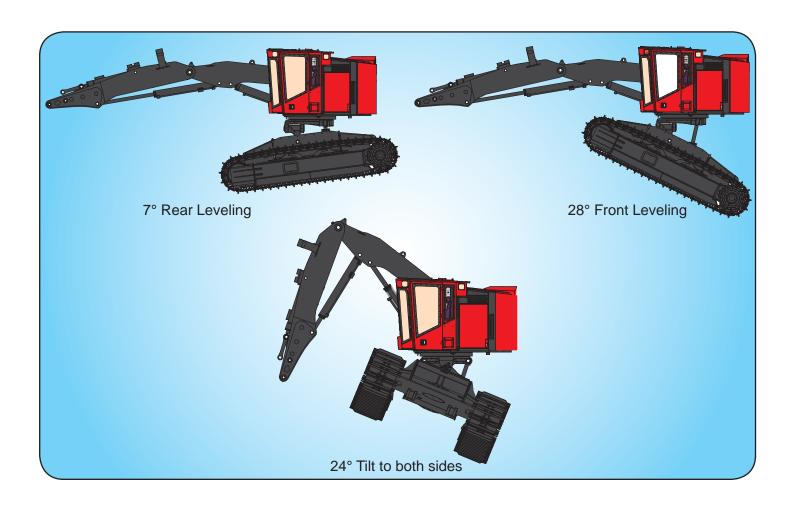


Pictured with TDS22 TimberPro Disc Saw. TBS32 Bar Saw or other attachments available.

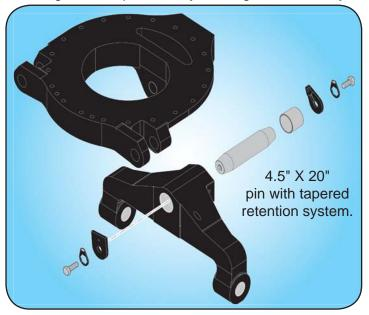
735C/745C - Caterpillar D7 size track frames with double flanged rollers



725C - Caterpillar D6 size track frames with double flanged rollers




Strongest & simplest 4-way leveling in the industry.



Larger pin and Improved pin retention system.

Providing longer life, better reliability and
easier service.



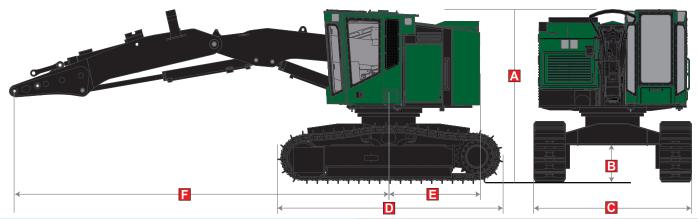
Smooth under-body, with recessed 1" spring-loaded panel allowing easy access for maintenance.



Built-in auxiliary hydraulic oil storage tank and easy to access lower fuel pump and filter.

Hydraulics	725	735	745
Parker control valves	S	S	S
IQAN MD4 HD control system	S	S	S
Rexroth axial piston pumps	S	S	S
55 gallon hyd oil reservoir	S	S	S
Drive pump gear box cooler	0	0	0
Hyd tank vacuum pump system	S	S	S
Electric hyd oil fill pump	S	S	S
Charge relief heater - Hydraulic oil	S	S	S
Hydrostatic closed loop drive circuits	S	S	S
Continuous rotation swing	S	S	S
Dedicated hydrostatic swing pump	S	S	S
Auto-Leveling Feature	0	0	0
Operator's Cab			
Operator's Cab	725	735	745
Operator's Cab Fully certified for ROPS/FOPS/OPS	725	735	745
Fully certified for ROPS/FOPS/OPS	S	S	S
Fully certified for ROPS/FOPS/OPS Three escape routes	S S	S S	S S
Fully certified for ROPS/FOPS/OPS Three escape routes ½" lexan windows	S S S	S S S	S S S
Fully certified for ROPS/FOPS/OPS Three escape routes ½" lexan windows 1½" lexan in front window	S S S	S S S	S S S
Fully certified for ROPS/FOPS/OPS Three escape routes ½" lexan windows 1½" lexan in front window Fresh air filtered & Pressurized cab	S S S O	\$ \$ \$ 0	\$ \$ \$ 0 \$
Fully certified for ROPS/FOPS/OPS Three escape routes ½" lexan windows 1½" lexan in front window Fresh air filtered & Pressurized cab AM/FM/WB - Bluetooth radio - USB	\$ \$ \$ 0 \$ \$	\$ \$ \$ 0 \$	\$ \$ \$ 0 \$
Fully certified for ROPS/FOPS/OPS Three escape routes ½" lexan windows 1½" lexan in front window Fresh air filtered & Pressurized cab AM/FM/WB - Bluetooth radio - USB Standard Seat - Air ride & Heated	\$ \$ \$ 0 \$ \$	\$ \$ \$ 0 \$ \$	\$ \$ \$ 0 \$ \$
Fully certified for ROPS/FOPS/OPS Three escape routes ½" lexan windows 1½" lexan in front window Fresh air filtered & Pressurized cab AM/FM/WB - Bluetooth radio - USB Standard Seat - Air ride & Heated Deluxe Seat - Air ride, Heat & Lumbar	\$ \$ \$ \$ 0 \$ \$ \$ \$ \$ \$ \$ 0	\$ S S O S S O O	\$ S S O S S O O
Fully certified for ROPS/FOPS/OPS Three escape routes ½" lexan windows 1½" lexan in front window Fresh air filtered & Pressurized cab AM/FM/WB - Bluetooth radio - USB Standard Seat - Air ride & Heated Deluxe Seat - Air ride, Heat & Lumbar Vented side window	\$ S S S S S S S S S S S S S S S S S S S	\$ S S S S S S S S S S S S S S S S S S S	\$ \$ \$ 0 \$ \$ \$ 0

Safety Features	725	735	745
ANSUL LVS Fire Suppression (WET)	S	S	S
10 lb fire extinguisher	S	S	S
30 lb "water" fire extinguisher	0	0	0
Engine	725	735	745
Volvo TAD873VE Tier4f - 320 HP	0	0	0
Cummins QSC 8.3 - 300 HP	S	S	S
24 volt electrical system w/ 100 amps	S	S	S
Auto reversing - Variable speed fan	S	S	S
Espar Pre-heater with timer	0	0	0
120v AC Pre-heaters	0	0	0
Carbody & Track Options	725	735	745
9'5" (2.86m) TN (Non-Leveling) - Nar-	0	0	NA
row			
w/24" (600 mm) Shoes			
9'8" (2.86m) TL (Leveling) - Narrow	0	0	NA
w/24" (600 mm) Shoes			
10' 4" (3.15m) TL or TN - Wide w/24" (600 mm) Shoes	S	S	0
11' 2" (3.4m) TL (Leveling) - Wide	0	0	S
w/24" (600 mm) Shoes			
24" Single or Double (600 mm)	S	S	S
28" Single or Double (700 mm)	0	0	0
34" Triple (850 mm) 10.4" or 11'2" only	0	0	0
Auto track brakes	S	S	S
Variable track speed control	S	S	S
L & S forestry final drives and motors	S	S	S
Top star rollers	0	0	0
Track mounted counterweights	0	0	0
Fuel tank mounted counterweight	0	0	0



SPECIFICATIONS: TN725C - 49,800 lbs (22,589 kg)*

Α	10'9" (3.27 m)
В	27" (68.5 cm)
С	9'5" (2.86 cm)

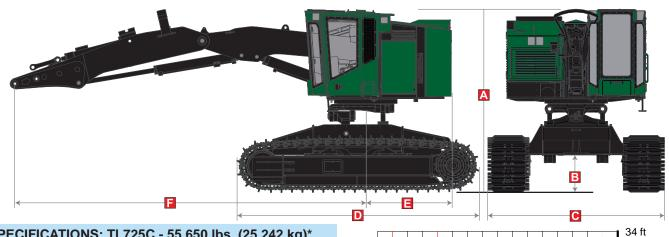
١	,,,,	J 185 (11,000 11g)
	D	15' 4" (4.67 m)
I	Е	5' 9" (1.76 m)
	F	23' 9" (7.23 m)

SPECIFICATIONS: TN735C - 54,250 lbs (24,607 kg)*

Α	11' 2" (3.76 m)
В	32" (82 cm)
С	10'4" (3.15 cm)

D	15' 4" (4.67 m)
Е	5' 9" (1.76 m)
F	23' 9" (7.23 m)

*Machine weights are approximate "woods ready" without attachment



SPECIFICATIONS: TL725C - 55,650 lbs (25,242 kg)*

Α	12' (3.66 m)
В	28.5" (72.4 cm)
С	10' 4" (3.15 m)

D	15' 4" (4.67 m)
Е	5' 9" (1.76 m)
F	23' 9" (7.23 m)

SPECIFICATIONS: TL735C - 60,080 lbs (27,252 kg)*

Α	12' 5" (3.78 m)
В	30.3" (77 cm)
С	10' 4" (3.15 m)

D	15' 4" (4.67 m)
Е	5' 9" (1.76 m)
F	23' 9" (7.23 m)

SPECIFICATIONS: TL745C - 65,600 lbs (29,756 kg)*

Α	12' 5" (3.78 m)
В	30.3" (77 cm)
С	11' 2" (3.4 m)

	<u> </u>
D	16' 5" (5 m)
Е	5' 9" (1.76 m)
F	23' 9" (7.23 m)

^{*}Machine weights are approximate "woods ready" without attachment

Feller Buncher Lift Capacity:

(7.2 m) 23.5'	9,220 lbs (4,182 kg)
(6.1 m) 20'	12,800 lbs (5,806 kg)
(4.6 m) 15'	17,340 lbs (7,865 kg)
(3.0 m) 10'	25,580 lbs (11,603 kg)

Squirt Boom Lift Capacity:

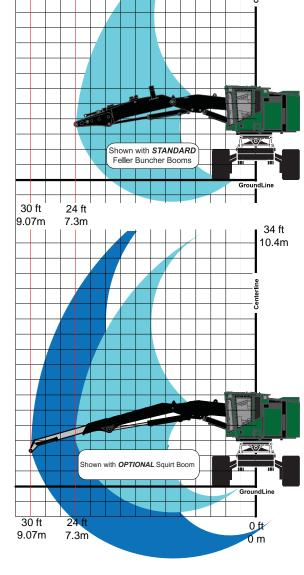
oquii i booiii E	iit Gapaoity.
(9.1 m) 30'	6,300 lbs (2,858kg)
(7.9 m) 25'	8,000 lbs (3,629kg)
(6.1 m) 20'	14,160 lbs (6,423kg)
(4.6 m) 15'	18,000 lbs (8,165kg)
(3.0 m) 10'	24,300 lbs (11,022kg)

Ground Pressure - no attachment

TN725C - 6.4 PSI w/24" shoes TL725C - 6.6 psi w/24" shoes TL735C - 7.1 psi w/24" shoes TL735C - 4.94 psi w/35" shoes

Tractive Effort - no attachment

TN725C - 68,629 lbs (1.38:1 power to weight ratio) TL725C - 68,629 lbs (1.24:1 power to weight ratio) TL735C - 80,066 lbs (1.34:1 power to weight ratio)



TimberPro Inc reserves the right to change specifications without notice or obligation. Product illustrations may be equipped with non-standard equipment.

TimberPro Inc. 1407 Industrial Dr. Po Box 415 Shawano WI 54166 USA Tel: 715-524-7899 Fax: 715-524-7898

E-Mail: info@timberpro.com

www.timberpro.com



10.4m